















CHOBE GAME LODGE

Chobe Riverfront, Chobe National Park







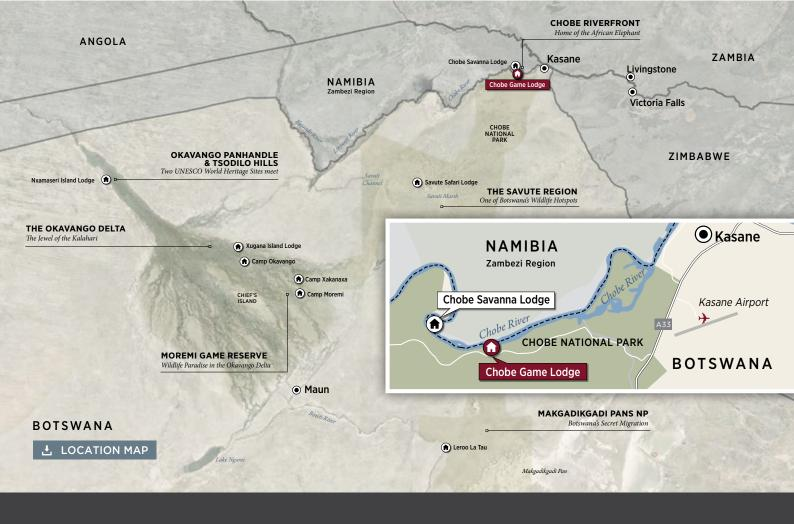












The only permanent game lodge situated within the famous Chobe National Park, Chobe Game Lodge is Botswana's premier venue for guests looking for a perfect base from which to explore the Chobe National Park and the Chobe River. This five-star Lodge is fully eco-tourism certified by Botswana Tourism Organisation.











| (آجيّ | THE LODGE |
|-----------------------|---|
| | FACILITIES |
| ROOMS | 44 Rooms in total, accommodating a total of 94 guests: 22 Standard Rooms 12 Interleading Rooms 4 Triple Rooms 1 Family Room 3 Family Suites 1 Honeymoon Suite. |
| PILOT/GUIDE | 1 Pilot/Guide Room (same standard as guest rooms). |
| RATES | Fully inclusive of all meals, scheduled safari activities, local drinks (including alcoholic drinks, excluding premium brands), park entrance fees and complimentary minibar fridge in each room. |
| DINING | Various indoor and outdoor dining locations. |
| SWIMMING POOL | In the main area of the lodge. |
| VIEWING DECK | Eco-friendly elevated River Boardwalk with several viewing decks for sundowners and private dining. |
| BAR | Tshwene Lounge and Cigar Bar with a Library, Billiard table and TV and Linyanti Cocktail Bar. |
| SPA | Beauty Salon and gym room. |
| CURIO SHOP | Accepts cash and credit card payments. |
| LAUNDRY | Daily, inclusive laundry service available. |
| WATER | Bottled Water. |
| ELECTRICITY | The lodges electric fleet of vehicles and part of the main lodge supply is powered by solar energy generated from the Lodge's solar field. |
| INTERNET | Complimentary Wi-Fi internet throughout the property. |
| TELEPHONE | The Lodge has telephone facilities. |
| CHILDREN | Accepts children of all ages. See Desert & Delta Safaris child policy for more information. |
| CORPORATE RETREATS | Chobe Game Lodge caters for small corporate retreats and incentive groups with conference facilities available. Please contact Desert & Delta Safaris for more information. |























ACCOMMODATION

Chobe Game Lodge can accommodate up to 94 people in total luxury. Each of the 44 rooms at the lodge are river-facing and air-conditioned, featuring overhead fans, complimentary mini bar, en-suite bathrooms and a private terrace. For those guests who desire the ultimate in exclusivity, the Lodge has four river-view suites, each with their own plunge pool and separate lounge area.



| ROOM FACILITIES | | | | | | | |
|-------------------------|---|--|--|--|--|--|--|
| RIVER FACING | All rooms are river facing. | | | | | | |
| AIR CONDITIONED | All rooms are air conditioned. | | | | | | |
| EN-SUITE BATHROOM | En-suite showers and bath, hand basin & toilet facilities. | | | | | | |
| FANS | All rooms have fans. | | | | | | |
| POWER | 220V multi adaptor plugs for charging photographic equipment. | | | | | | |
| SAFE | A small pass-code protected safe for storing valuables. | | | | | | |
| MINI BAR | Complimentary drinks. | | | | | | |
| UMBRELLA | In case of rain. | | | | | | |
| TELEPHONE | In each guest room for wake up calls and guest convenience. | | | | | | |
| HAIRDRYER | A small hairdryer is available in each room. | | | | | | |
| BATHROOM AMENITIES | A range of eco-friendly amenities are in each room. | | | | | | |
| TEA & COFFEE FACILITIES | A small kettle with tea and coffee is available. | | | | | | |

DODGE IMAGES

STANDARD ROOM



TRIPLE ROOM



≛ PLANS
























FAMILY ROOM



HONEYMOON SUITE



FAMILY SUITE















ACTIVITIES

Chobe Game Lodge offers a choice of both land and water safari activities, lead by Africa's first all female guiding team, allowing guests to experience the diversity of the Chobe Riverfront and the abundant wildlife that inhabits this region.

| | CHOBE RIVER SAFARIS | Explore the Chobe River and the wildlife which frequent the waters-edge on mid-morning and afternoon river safaris on comfortable solar powered safari boats. | | | | |
|---|--|--|--|--|--|--|
| | GAME DRIVES Enjoy morning and afternoon guided game drives in significantly game within the Chobe National Park in open 4WD versions converted electric 4WD vehicles. | | | | | |
| | ECO TOURS | For those interested in a behind the scene's look at Chobe Game Lodge, join the midday eco tour which takes a look at the sustainable tourism initiatives implemented at Chobe Game Lodge. | | | | |
| T | CULTURAL EXCURSIONS | For guests staying four nights or more, enjoy a heartwarming trip to Kazungula Children's Ark for the opportunity to give back and learn more about the Batswana culture. | | | | |

© EXPERIENCE IMAGES

LIVE WEBCAMS **(**

TYPICAL DAY ON SAFARI Please note the below suggested daily program is flexible based on the guests interests, travel times and availability of activities. WINTER SUMMER ACTIVITY TIMES TIMES 04:30 05:00 Early morning wake-up call. Tea, coffee, rusks, muffins, fruit and a selection of 05:30 05:00 fruit juices are served in the main public gathering area in front of Linyati Bar. 06:00 05:30 Leave for morning activity, (approximately 3 - 4 hours). 07:30 Breakfast is served in the dining area. Optional mid morning Chobe River safari. 11:00 12:30 Lunch is served in the dining area. SIESTA TIME Relax and enjoy the lodge facilities and surroundings. 15:00 Afternoon tea is served on the open air patio. 15:30 Depart for afternoon activity (approximately 3 hours). Arrive back at the lodge. 18:30 - 19:00 19:00 Dinner is served in the dining area.







Our ever growing fleet of electric vehicles and boats provide a superior safari experience while reducing our carbon footprint





























f y o www.desertdelta.com

ACCESS TO CHOBE GAME LODGE

Upon arrival in Kasane from either international or scheduled flights, guests are met by a Chobe Game Lodge representative and transferred by road to Chobe Game Lodge. The portion from Kasane Airport to Sedudu Gate (entrance to Chobe National Park) is on a tarred road, the remainder of the transfer inside the Chobe National Park is on a sand road suitable for 4WD vehicles only. Total transfer time from Kasane Airport to Chobe Game Lodge is approximately 45 minutes.

ACCESS FROM VICTORIA FALLS & LIVINGSTONE

Chobe Game Lodge is approximately 90-minutes by road from Victoria Falls and Livingstone airports.

Maun

ESTIMATED FLIGHT TIMES


| 25 | Camp Oka | vango | Between Camps & Airports | | | | | | |
|----|----------|---------------------|-----------------------------|------------|--------------|------------------------|--------|--|--|
| 30 | 5 | Xugana Island Lodge | | | | | | | |
| 20 | 10 | 10 | Camp Moremi / Camp Xakanaxa | | | | | | |
| 40 | 30 | 25 | 25 | Savute Saf | ari Lodge | | | | |
| 30 | 45 | 45 | 40 | 50 | Leroo La Tau | | | | |
| 60 | 35 | 35 | 45 | 60 | 90 | Nxamaseri Island Lodge | | | |
| 70 | 60 | 60 | 55 | 30 | 65 | 95 | Kasane | | |

Guests connecting to Chobe Game Lodge on a Desert & Delta Safaris circuit will fly to or from Kasane airport and transferred by road to the lodge, please take note of the above transfer times.

PLEASE NOTE: Drone use is strictly prohibited at Chobe Game Lodge and inside the Chobe National Park, in accordance with National Park laws of Botswana.



Empowering Botswana Through Tourism



TELEPHONE [+267] 680 1494 info@desertdelta.com

▶ View Desert & Delta Safaris Video

MARKETING OFFICE

TELEPHONE [+267] 686 1559 E-MAIL

ADDRESS

marketing@desertdelta.com Private Bag 310,

Maun, Botswana